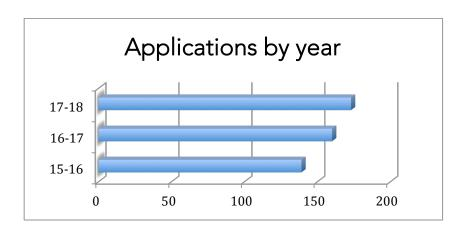
Applications for school year 2017-2018 closed on February 5<sup>th</sup> with a total of 173 applicants, eleven of which are applying in two departments. This is an increase of approximately 13 applicants from last year.

NMSA has seen a steady increase in applications for the last three years. Data prior to cycle 15-16 is not available for comparison.

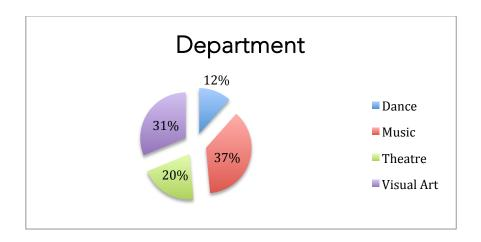
School Year	Total Applicants
15-16	139
16-17	160
17-18	173



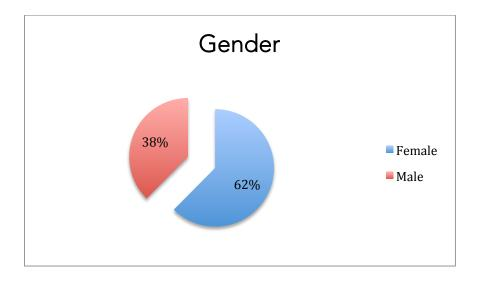
Auditions will be held February 24, 25 and 26 at NMSA and the NDI Dance Studios with acceptance letters being mailed on March 13.

<u> 2017 – 2018 Applicant Data</u>

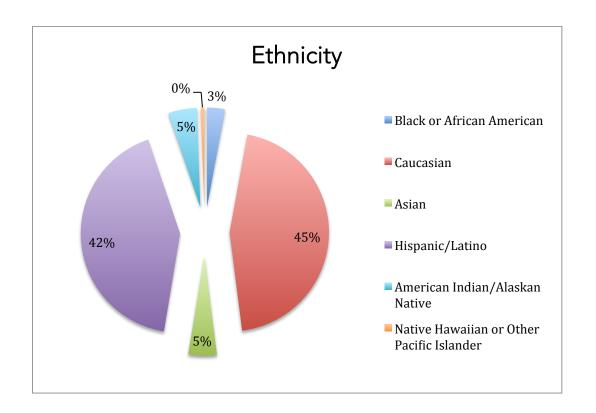
	Department	
Dance	20	11.56%
Music	64	36.99%
Theatre	35	20.23%
Visual Art	54	31.21%



	Gender	
Female	108	62.43%
Male	65	37.57%

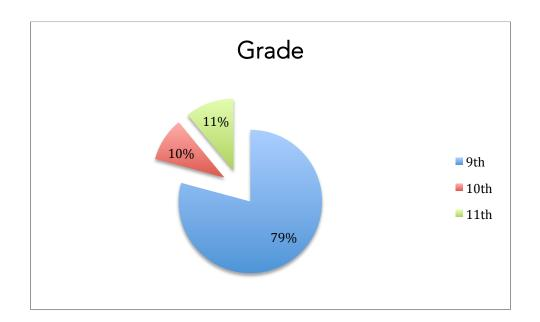


Ethnicity			
Black or African American	5	2.89%	
Caucasian	78	45.09%	
Asian	8	4.62%	
Hispanic/Latino	73	42.20%	
American Indian/Alaskan Native	8	4.62%	
Native Hawaiian or Other Pacific Islander	1	0.58%	



Admissions February 2017

	Grade	
9th	137	79.19%
10th	17	9.83%
11th	19	10.98%



	Home City	, 55, 55, 7
Abiquiu	1	0.58%
Alamogordo	1	0.58%
Albuquerque	11	6.36%
Alcalde	1	0.58%
Arroyo Seco	1	0.58%
Carrizozo	1	0.58%
Cedar Crest	1	0.58%
Cerrillos	3	1.73%
Chimayo	1	0.58%
Cloudcroft	1	0.58%
Corrales	1	0.58%
El Prado	1	0.58%
El Rito	3	1.73%
Espanola	10	5.78%
Glorieta	1	0.58%
Jemez Pueblo	1	0.58%
Lamy	1	0.58%
Las Cruces	3	1.73%
Las Vegas	2	1.16%
Los Alamos	2	1.16%
Mendalanes	1	0.58%
Ohkay Owingeh	2	1.16%
Pena Blanca	1	0.58%
Rancho de Taos	1	0.58%
Roswell	2	1.16%
Santa Cruz	4	2.31%
Santa Fe	103	59.54%
Taos	3	1.73%
Tijeras	1	0.58%
Williamsburg	1	0.58%
Out of State (moving to NM)	7	4.05%

